



DISCLAIMER

This document contains "forward-looking statements" within the meaning of Section 27A of the Securities Act of 1933, as amended, and Section 21E of the Securities Exchange Act of 1934, as amended, and such forward-looking statements are made pursuant to the safe harbor provisions of the Private Securities Litigation Reform Act of 1995. "Forward-looking statements" describe future expectations, plans, results, or strategies and are generally preceded by words such as "may," "future," "plan" or "planned," "will" or "should," "expected," "anticipates," "draft," "eventually" or "projected." You are cautioned that such statements are subject to a multitude of risks and uncertainties that could cause future circumstances, events, or results to differ materially from those projected in the forward-looking statements; projected events in this document may not occur due to unforeseen circumstances, various factors, and other risks identified in APT Systems' annual report on Form 10-K and other filings made by such company.

WE ARE SHAPING THE FUTURE OF TRADING FOR THE BETTERMENT OF TRADERS

We use intensely unconventional approaches

Keep our Traders in the driver's seat always

Put profit and principles in same sentence

Serve for the greater good of the markets



INTRODUCING THE INTUITIVE MOBILE PLATFORM

















OUR COMPANY

Focuses on the hand held market to meet demands for timely and useful information that supports smart traders and investors

OUR PRODUCT

A single piece of software integrating the trader's choice of online broker with tools for any research trading needs

APP EDGE

Proprietary charting technology and research capabilities that can serve a large global market

MISSION

Intuitrader will place the power available to Wall Street brokers into the palm of a trader's hand

MARKET GAP = OPPORTUNITY



- Desktop Software
- Buy Sell Suggestions
- Offers Broker Interface
- No Mobile App

- Desktop Software
- Buy Sell Suggestions
- No Broker Interface
- No Mobile App

Intuitrader

- Full Brokerage Firm with platform
- No Buy Sell Suggestions
- Mobile App

Intuitrader is the complete package, it trades right along side you and executes on best practices when you can't be there

TARGET MARKET AND SIZE





OUR SOLUTION



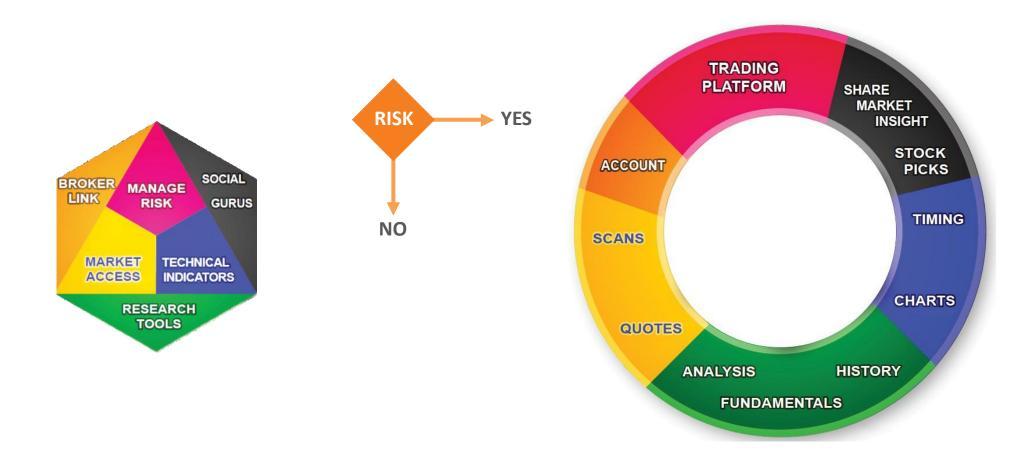


Our Solution is to interface with your Broker while you make use of our Risk Management and Stock Selecting tools ensuring your Trading Profits become our joint goal



MANAGING THE TRADING PROCESS





COMPLETE TRADING SUPPORT WITHIN THE APP



10 YEARS OF TESTING IN THE MARKETS PROVIDED:









Chart Indicators and Tools are market tested in Real Time for Optimization Past Results +22.7% Q1

CUSTOM INDICATOR DRIVEN CHARTS





Intuitrader

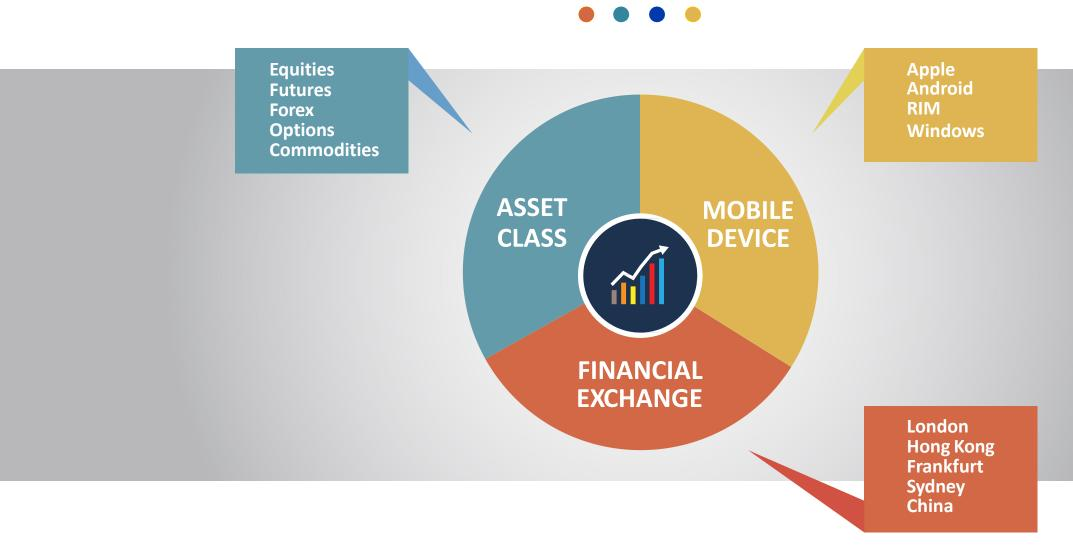
APP TRADING ADVANTAGES





- Proprietary Indicators and Platform
- Charting offering new Technical Choices
- Manage a Tradefolio actively any where
- Fintech now drives Technology Advances
- High Smartphone Adoption lowers costs

BUSINESS PLAN FOR INTUITRADER - GROWTH OPPORTUNITIES



Intuitrader

BUSINESS PLAN FOR INTUITRADER - EXPANSION WORLDWIDE





Intuitrader

FINANCIAL PROJECTIONS



Totals of Global Projections

Sales	Year 1	Year 2	Year 3	Year 4	Year 5
North America	\$2,855,000	\$5,809,000	\$8,664,000	\$11,223,600	\$13,438,620
Europe	\$1	\$2,855,000	\$5,809,000	\$8,664,000	\$11,223,600
Asia - Africa	\$1	\$0	\$5,710,000	\$11,717,000	\$17,328,000
World Other	\$(\$0	\$0	\$2,855,000	\$5,809,000
Total Revenue	\$2,855,000	\$8,664,000	\$20,183,000	\$34,459,600	\$47,799,220
Direct Expense 30%	\$856,500	\$2,599,200	\$6,054,900	\$10,337,880	\$14,339,766
Startup and Development Costs	\$2,000,000	\$850,000	\$850,000	\$850,000	\$850,000
Net Gain/Loss	-\$1,500	\$5,214,800	\$13,278,100	\$23,271,720	\$32,609,454

Note:

All totals are for Apple iOS devices only and include 30% App Store expense
Worldwide there are estimated 400M Activated Smartphones
Estimated 1.24M Affluent Investors who are mobile traders in North America
All estimates in US dollars; exact charges to be determined in each local market
Development costs over two years are shown in Year 1 followed by cost to open markets
Assumes Apple iOS market size of 200M Smartphones and Tablets
Revenue and costs for release on Android and Blackberry operating systems are not included

Total Global Downloads Monetized 1,658,000 Tier 1 & 2 Paid Subscribers 5 years 182,380

USE OF PROCEEDS

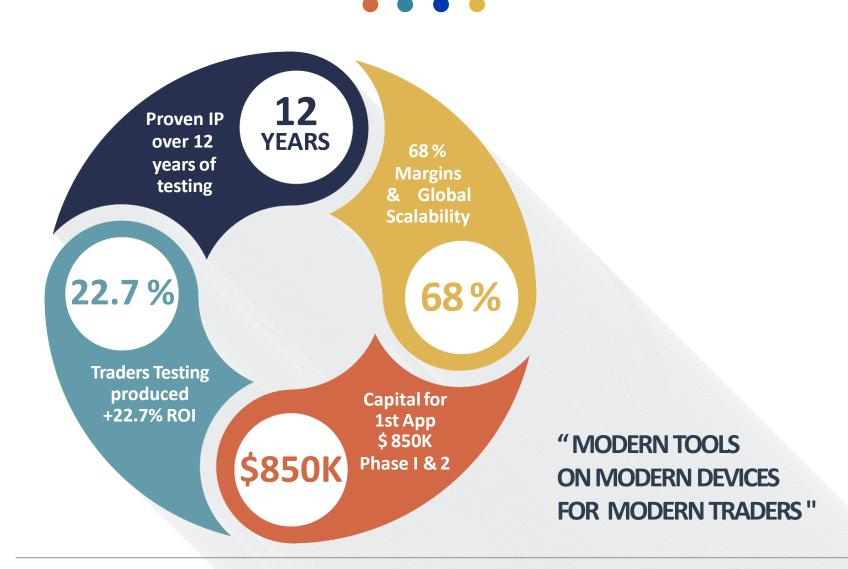



\$5.4M

\$5.4M over 5 years used to consolidate intellectual property and deliver app into four additional international markets.

Efforts initially directed to building out charts, with backend to facilitate stock selection and broker connectivity.

PROJECT SUMMARY





THANK YOU



Intuitrader platform trading solutions appeal to the sensibilities of traders and investors.

Please write for additional information: **glenda@aptsystemsinc.com**